Vocational Rehabilitation

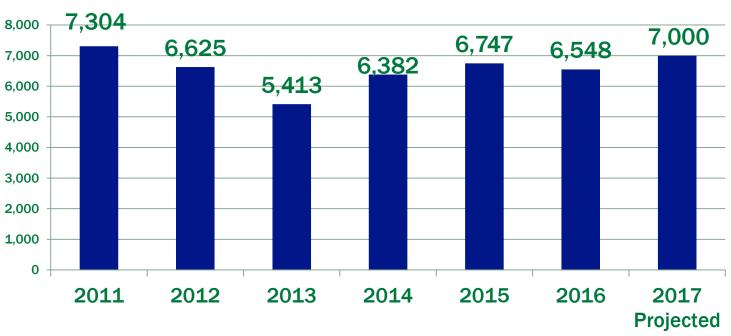
Let's go to work



scvrd.net



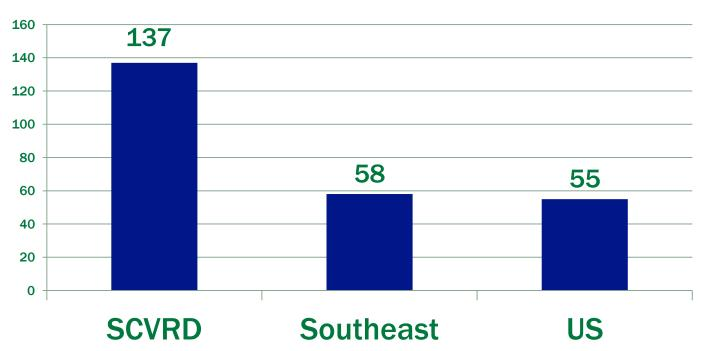
Successful Employment Outcomes





Successful Employment Outcomes Per 100,000 Population

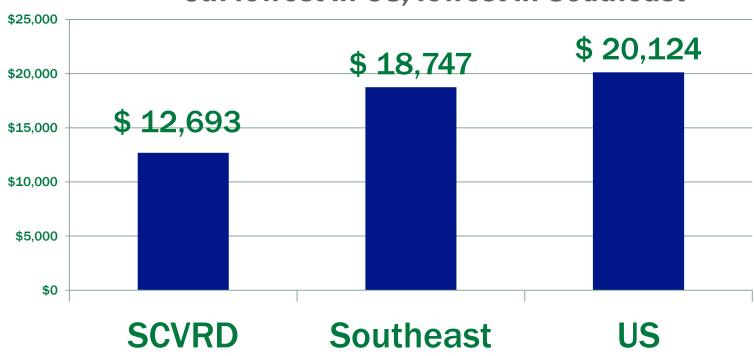
4th highest in US, 2nd highest in Southeast*



^{*} Most recent national comparative data: FFY2014



Total Expenditures Per Successful Employment Outcome 6th lowest in US, lowest in Southeast*



^{*} Most recent national comparative data: FFY2014



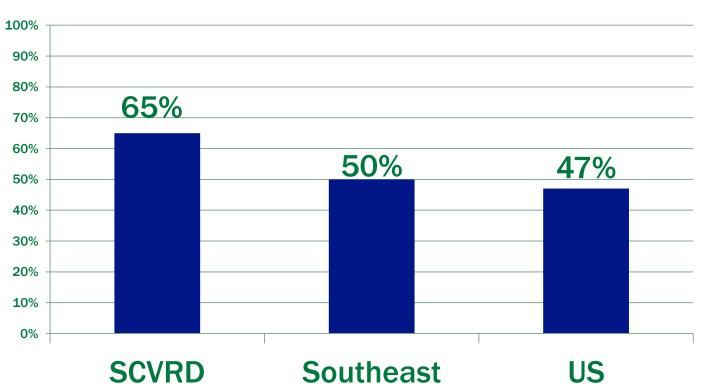
Rehabilitated clients will pay back \$4 through taxes for every dollar spent on their services.

They will repay the cost of their rehabilitation services through taxes in approximately 5.2 years.

Return on Investment



Successfully employed clients working 35+ hours per week







Workforce Innovation and Opportunity Act (WIOA)



Current Year "New" Funding

\$635,287 Recurring

- for School To Work Transition
- 28 FTEs

To Date:

- 6 Transition Counselor positions filled
- 8 Transition Coach positions filled



Project SEARCH













Appropriations Request for SFY 2017-2018

No new state recurring funding or FTEs

Recurring	State	Federal	Other	FTEs
Increase in Administrative Costs Related to Statewide Cost Allocation Plan		\$ 2,000,000		



Three percent state reduction scenario:

\$475,584 reduction would be accomplished through:

\$426,584 reduction in purchased client services;

\$29,000 from the Independent Living Program that has now been transferred to SCDHHS; and

\$20,000 from the Youth Employment Services grant that has been discontinued.

